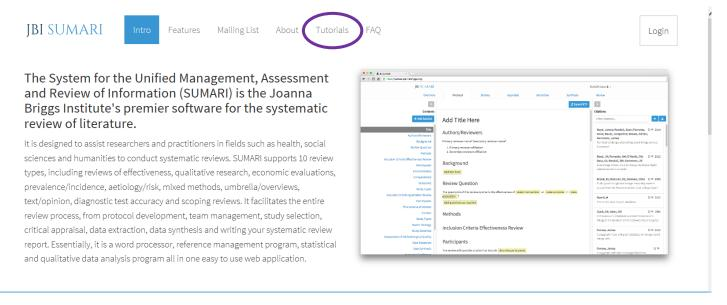
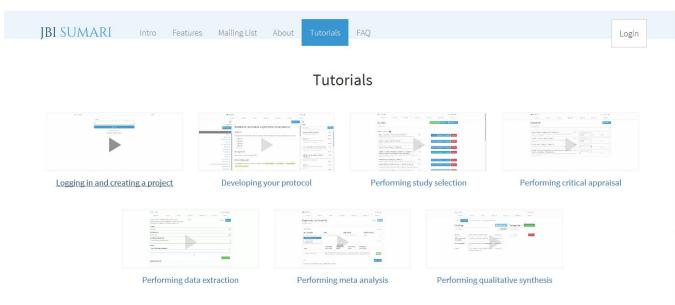
JBI System for the Unified Management, Assessment and Review of Information (SUMARI)

Go to https://www.jbisumari.org/



Clicking on Tutorial will take you to the following page:

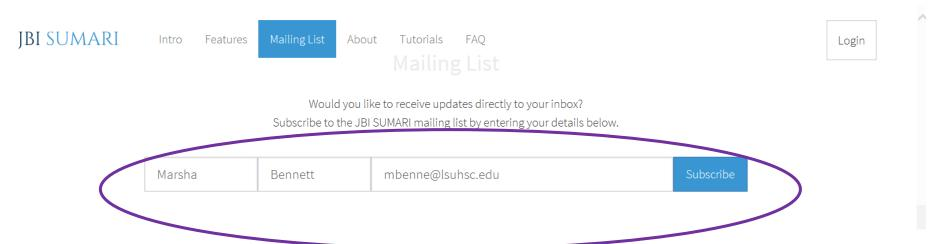


Select which (or watch them all!) tutorials to view:

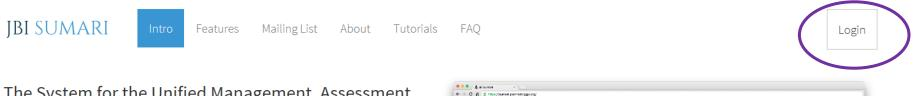
Logging in and creating a project Developing your protocol Performing study selection Performing critical appraisal Performing data extraction Performing meta-analysis Performing qualitative synthesis

(and more being developed....)

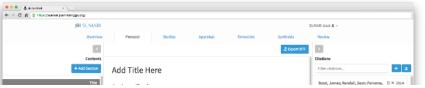
NOTE: You can subscribe to the monthly updates to SUMARI via the newsletter



You can login to SUMARI from this page:

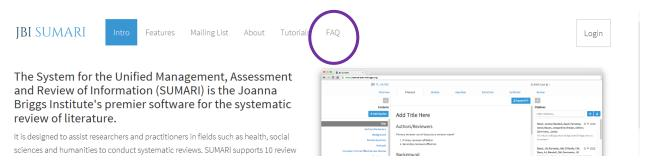


The System for the Unified Management, Assessment and Review of Information (SUMARI) is the Joanna Briggs Institute's premier software for the systematic review of literature.



Or from this link: https://sumari.joannabriggs.org/

And you can access the FAQs from:



Which looks like this (click on each topic to expand):



NOTE: You can use the Login feature from every



General Account Privacy Policy Terms & Conditions Contact Us

General

What is SUMARI?
What does the Joanna Briggs Institute (JBI) do?
What is the difference between the old and new versions of SUMARI?
Can I still access CReMS and the old SUMARI analytical modules (i.e. ACTUARI, MASTARI, NOTARI, QARI)?
Is my computer compatible with the new SUMARI?
What browser should I use?
Can I work on my review offline?
Can I bulk import citations or studies within the system?
When will the meta-analysis and forest plot functionality be completed?